

## **ROCK ISLAND SUITE 140**







300 N Phillips Ave, Suite 140, Sioux Falls, SD 57104



1.524 SF +/-



\$15.00 / SF NNN Estimated NNN: \$9.25 / SF

#### LOCATION

Located along on the corner of Phillips Avenue and 7th Street in downtown Sioux Falls. Near the Arc of Dreams, Levitt at the Falls, The Steel District, Cherapa Place and the future Jacobson Plaza.

#### **DESCRIPTION**

- First level open floor plan with a break room and storage room
- Common area restrooms and multiple elevators
- Historic three story building built in 1890 with exposed brick, large windows, high ceilings, and a 496 SF attached deck
- Front and rear entrances
- One designated underground parking spaces and surface parking on-site
- Co-tenants include Better Business Bureau, South Dakota Urban Indian Health and more
- Available September 1, 2024
- Multiple amenities nearby, including boutiques, dining establishments, coffee shops, hotels, and services, along with destinations like The Orpheum, The Washington Pavilion, and Falls Park

**RAQUEL BLOUNT SIOR** 

605.728.9092 | raquel@lloydcompanies.com



## **BUILDING COSTS**

\*These numbers are based on estimates and are not guaranteed.

S	ize	Base Rent	NNN Est.	Total (Base + NNN) Est.	Yearly Total Est.	Monthly Total Est.
1,52	24 SF	\$15.00/SF NNN	\$9.25/SF	\$24.25/SF	\$36,957.00	\$3,079.75

### 2024 ESTIMATED NNN INFORMATION

NNN	Paid By:	Cost (\$/SF)		
Real Estate Taxes	Paid by LL, Reimbursed by Tenant	\$2.73*		
Property Insurance	Paid by LL, Reimbursed by Tenant	\$0.46*		
Common Area Maintenance	Paid by LL, Reimbursed by Tenant	\$6.06*		
Total	-	\$9.25		
CAM includes the following utilities: Gas, Electric, Water & Sewer, and Trash				

### **UTILITY INFORMATION**

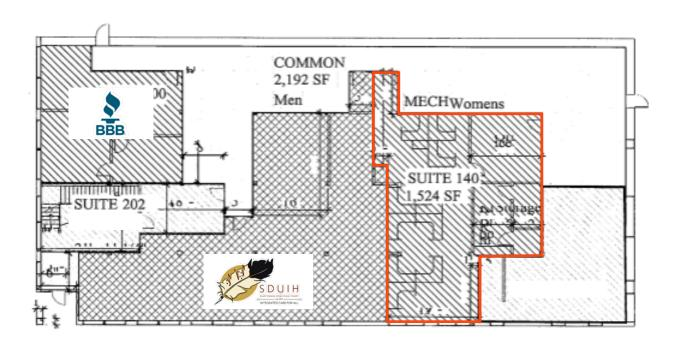
Utility	Paid By	Provider	Part of CAM	Separately Metered
Gas	Paid by Tenant through CAM	Mid-American Energy	Yes	No
Electricity	Paid by Tenant through CAM	Xcel Energy	Yes	No
Water & Sewer	Paid by Tenant through CAM	City of Sioux Falls	Yes	No
Trash	Paid by Tenant through CAM	Novak	Yes	No
Phone/Ca- ble/Internet	Paid by Tenant directly to Provider	Tenant can select their pre- ferred provider	No	N/A






## **FLOOR PLAN**


Concept only; subject to change





## **INTERIOR PHOTOS**











# **EXTERIOR PHOTOS**





# ROCK ISLAND OFFICE SPACE FOR LEASE



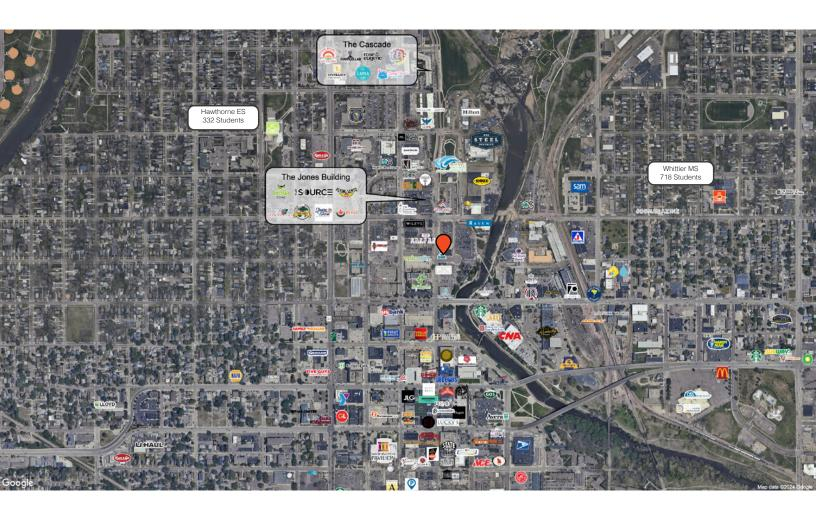
## SITE MAP







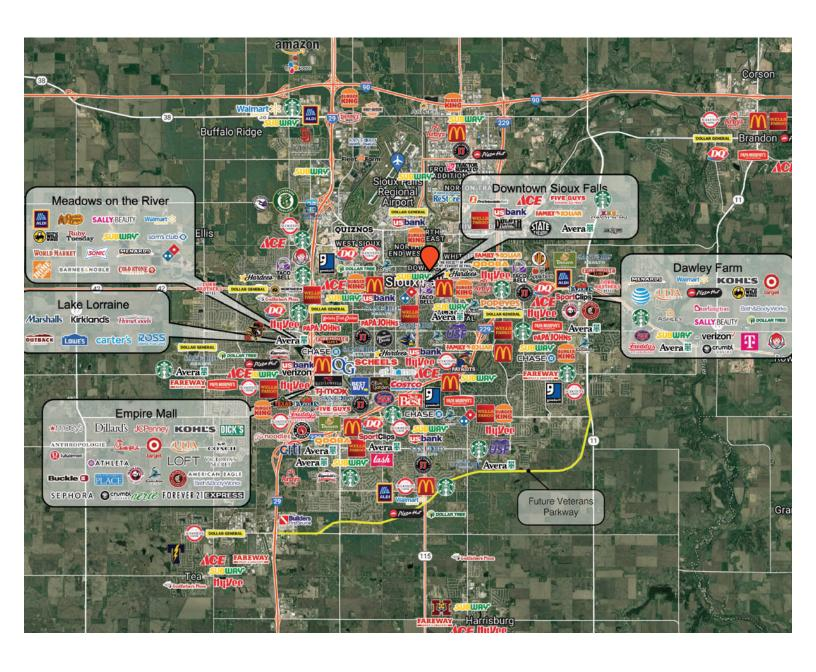
### **AREA MAP**



# ROCK ISLAND OFFICE SPACE FOR LEASE

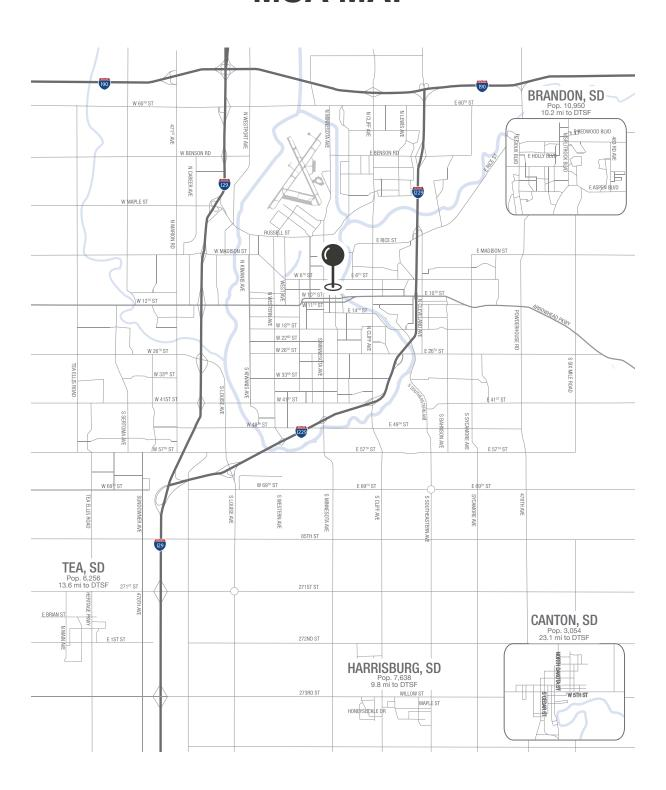


## **CITY MAP**





## **MSA MAP**





# SIOUX FALLS DEMOGRAPHICS

POPULATION PROJECTION						
Year	Sioux Falls	MSA				
2023	213,891	304,555				
2028	219,756	312,586				

Sioux Falls, South Dakota's largest city, is one of the fastest growing areas in the nation with population growth rate nearly four times the national average. It serves as the largest retail hub between Denver and the Twin Cities and offers residents & visitors an ample selection of commodities and services. Being located in the heart of the Midwest, Sioux Falls draws shoppers from a four-state area.

Sioux Falls has low business costs with a high quality of life. There's no state, corporate or personal income tax, no inheritance tax and no limits to what your business can achieve.

### **FAST FACTS**



#2 Best Tax Climate in the U.S.

(Tax Foundation 2024)

1.19M

# of Visitors to Sioux Falls in 2022



Best City for Young Professionals

(SmartAsset 2023)



Third City in Economic Strength

(Policom 2023)

2.1%

Minnehaha Unemployment Rate

(January 2024)



No Corporate Income Tax



#3 Hottest Job Market

(ZipRecruiter 2023)



Top Eight Happiest Cities in America

(WalletHub 2023)

### TOP EMPLOYERS

SANF#RD HEALTH

10,750

Avera 🕷

8,298



3,688

Smithfield<sup>®</sup>

amazon

2,505

3,600

2,939